

Noise Abatement Subcommittee

October 25, 2017

It's all about the journey.

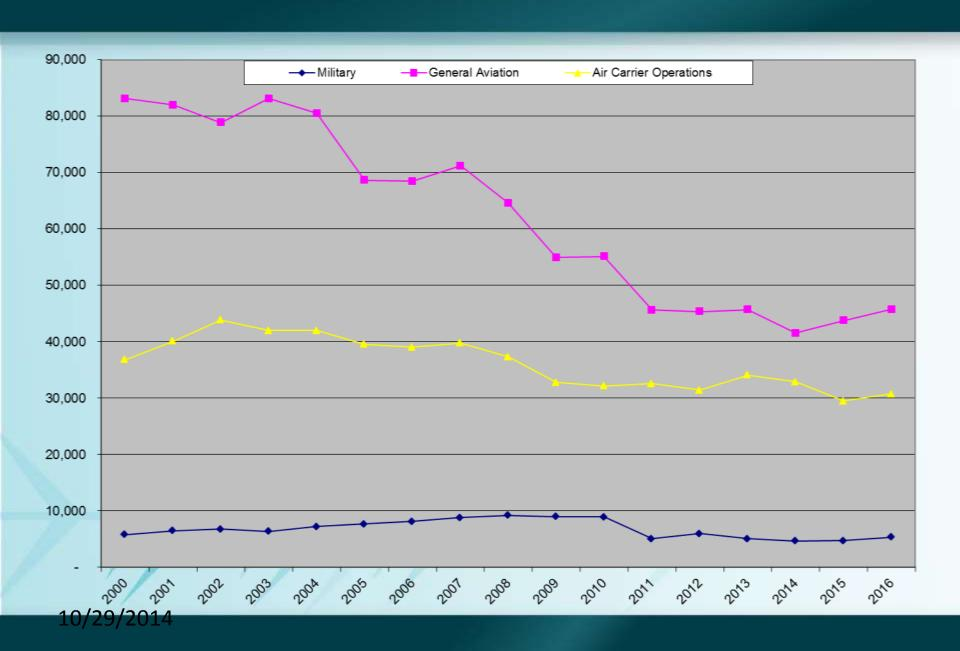
AIRCRAFT MOVEMENTS

Aircraft Movements	APR 16 – SEP 16	APR 17 – SEP 17	% Change
Air Carrier	15,440	15,540	0.0
	10,110	30,010	
Military	2,829	1,979	-30
General Aviation	24,143	28,584	18
Total Movements	42,412	46,103	8.0

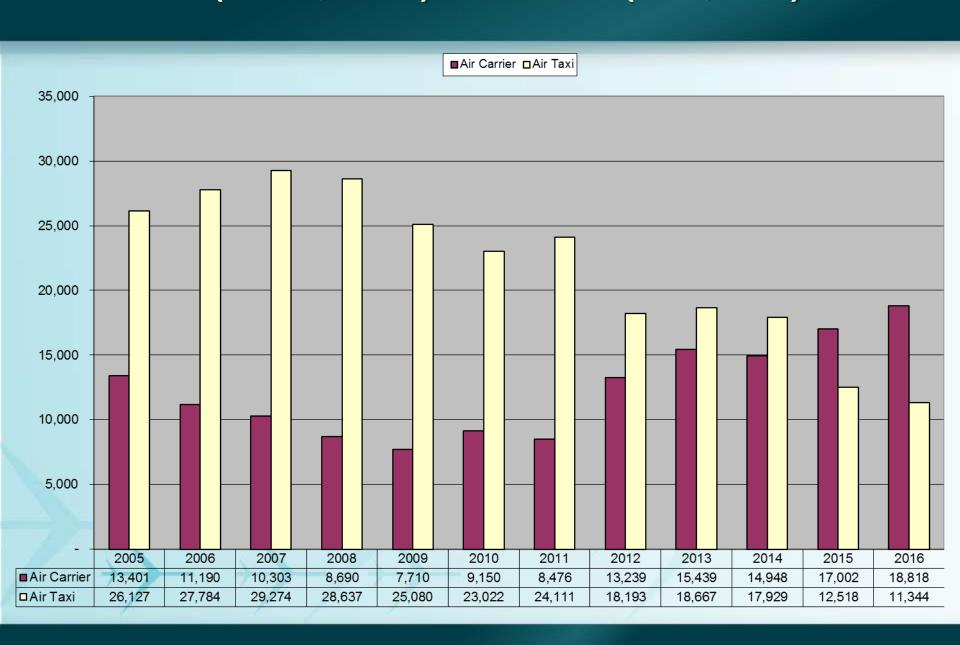
ANNUAL AIRCRAFT OPERATIONS

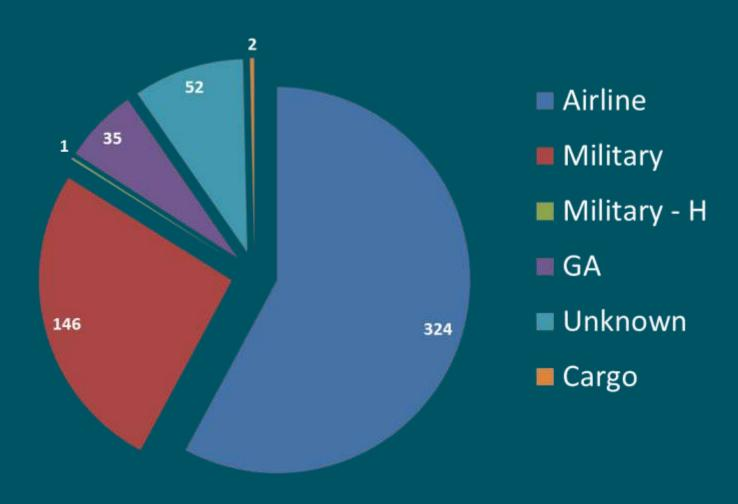


HISTORICAL OPERATIONS BY TYPE



Air Carrier (A-320, B717) vs Air Taxi (CRJ, ERJ)

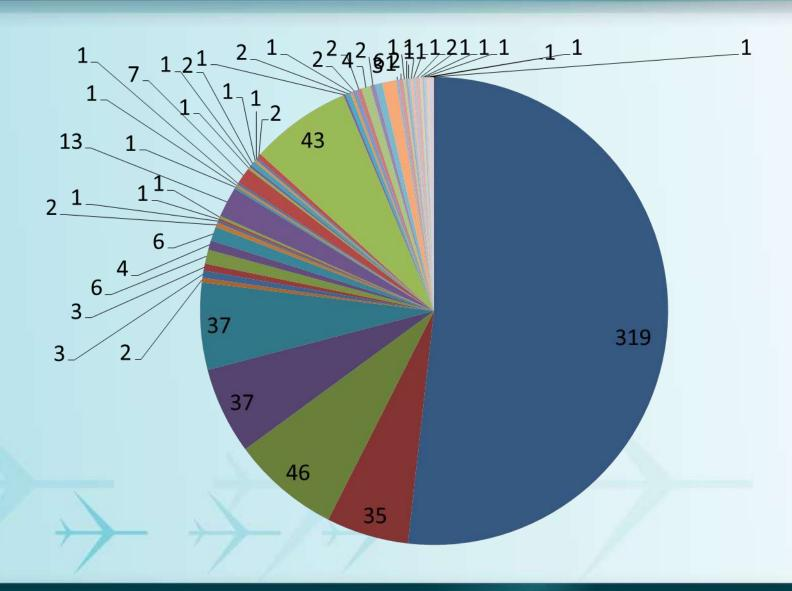




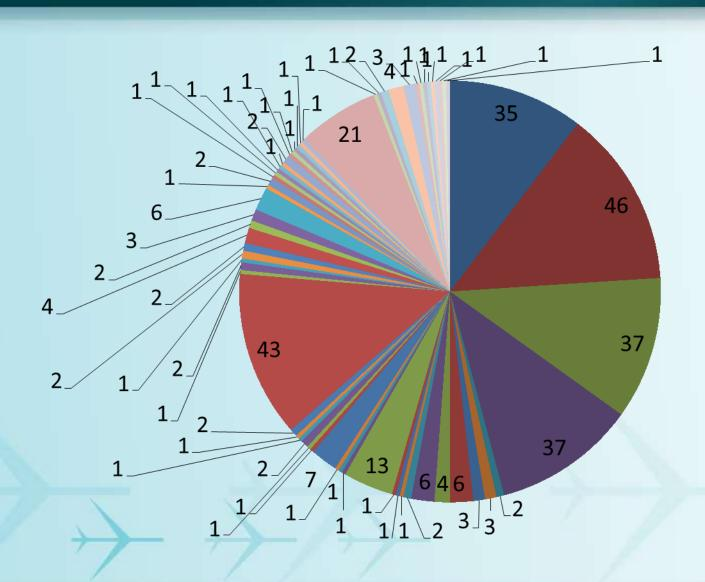
COMPLAINTS BY AREA

	APR 17	- SEP 17	APR 16	- SEP 16
Area	Complaints	Households	Complaints	Households
Blooming Grove	0	0	0	0
Burke	0	0	0	0
Deerfield	0	0	0	0
DeForest	268	1	213	1
Fitchburg	0	0	0	0
Madison	253	42	124	36
Marshall	37	1	0	0
Middleton	0	0	0	0
Monona	0	0	6	2
Stoughton	0	0	0	0
Windsor	0	0	0	0
Verona	0	0	0	0
Waunakee	2	1	0	0
Total	560	45	343	40

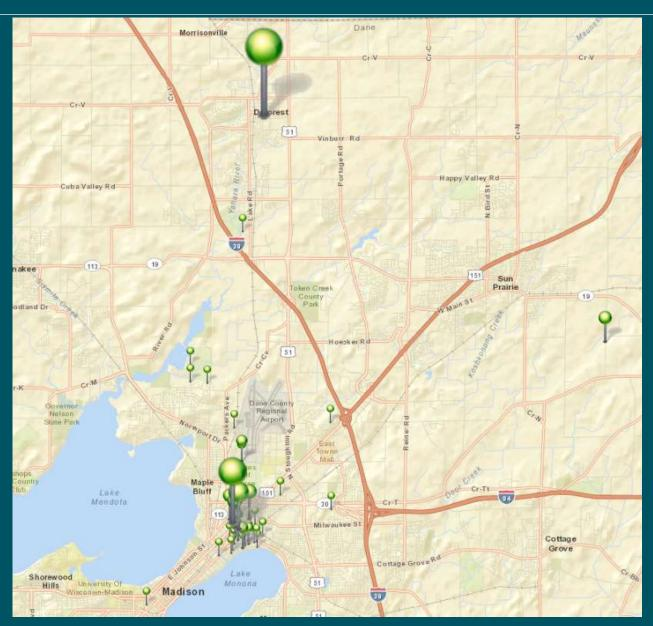
COMPLAINTS PER HOUSEHOLD, 2017



NOISE COMPLAINTS W/O SINGLE PERSON, 2017



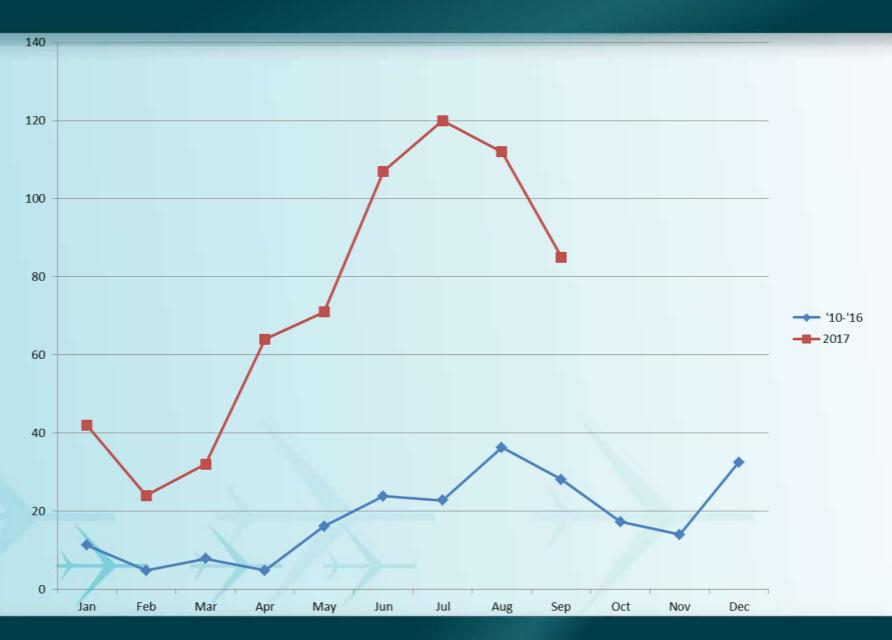
COMPLAINT LOCATIONS



NOISE COMPLAINT CALLS

	APR	MAY	JUN	JUL	AUG	SEP	TOTAL
DAY	15	23	62	54	51	37	242
NIGHT	40	48	45	66	61	48	308
TOTAL	65	71	107	120	112	85	560

Noise Complaint History





COMPLAINT HISTORY

	-]	2	3	4	2	9		8	6	10	11	12	13	14	15	16	17	18	19	20	21	22	23	24	22	56	27	28	59	30	31
A P R	M M	A M		M		UU UU MM MM			M M M	U		G G	M M				G		U				M M		U	G		U A	A A		
M A Y					М			M M A A	Α	AAM			A		M	G M M U	MU UU	G M A M				M A		Α	M		A M		Α	M	U
J U N	U	U	A M M	M M U	U G MM MM MM MM	U MM MM MM	M		A M M			M M M U	M						MM M	U	UA AAA MM MM MM MM	M M A M M				A	M		U G A M	C A M M M	
J	U G A		U G	U	ММ	MM M	MM MM MM		Α	MMM MMM MMM A	A A A	M			A		AM M M M M M	A M M M	MM					MM M	G A A M	M M					Α
A U G	U G	U G G	U M M	U M		GU	GU	G G G	U U G G G	G			G G	A	U	G M H A							M			U			UUU	U M	
S E P	A =	= Ai	rline	e; G	A = Gene	UA ral Avia	UU U ation; I		A Milita	ary Helico	ptei	G r; M	Α	A ⁄lilita	ary l	U Fixe	UU d Win	G G U g; L	AU UU <mark>MM</mark> MM J = Unk	knov	vn		С	AU MM MM MM	Α	A		A A A	A		

WIND CONDITIONS SUMMARY



- · WWINDSEPROM TH科HEISOUTH
- •VISIBILITY
 GREATER THAN 3
 MILES
- •RUNWAY
 CONDITION IS DRY
- •PILOT COMPLIES WITH VOLUNTARY CONTRA FLOW OPERATION

Month	Prevailing Wind	Greater than 5 kts
Jan	WNW – 11.5	94.0%
Feb	WNW – 12	93.4%
Mar	NW – 13	93.9%
Apr	S - 11.4	93.6%
May	S - 10.4	93.0%
Jun	S - 9.7	91.6%
Jul	S - 9.2	90.1%
Aug	S - 9.1	88.9%
Sep	S - 9.8	90.1%
Oct	S – 10.4	92.2%
Nov	S – 10.7	94.3%
Dec	WNW – 12.4	94.0%
Annual	S – 12.4	92.4%

NOISE ABATEMENT COMPLIANCE AUDIT

WEATHER / RUNWAY DATA	
WINDS AT 5 KNOTS OR HIGHER ¹	77.25%
VISIBILITY AT 5 STATUTE MILES OR LESS	3.68%
RUNWAYS CLOSED ²	18/36 = 411.26 3/21 = 205:28 14/32 = 66:29

^{1 –} Based on METAR weather observations at the time of recorded aircraft operations.

² – Runway closures primarily due to runway maintenance

NOISE ABATEMENT COMPLIANCE AUDIT

RUNWAY USE	
Aircraft observed departing to the North	43.12%
Aircraft observed arriving from the North	57.76%
Aircraft observed departing to the South	60.21%
Aircraft observed arriving from the South	43.99%

PASSUR FLIGHT TRACKING

14,878 operations recorded by Passur flight monitoring system

1,084 Passur observations of departures to the north and arrivals from the north when conditions allow for implementation of Noise Abatement Procedures

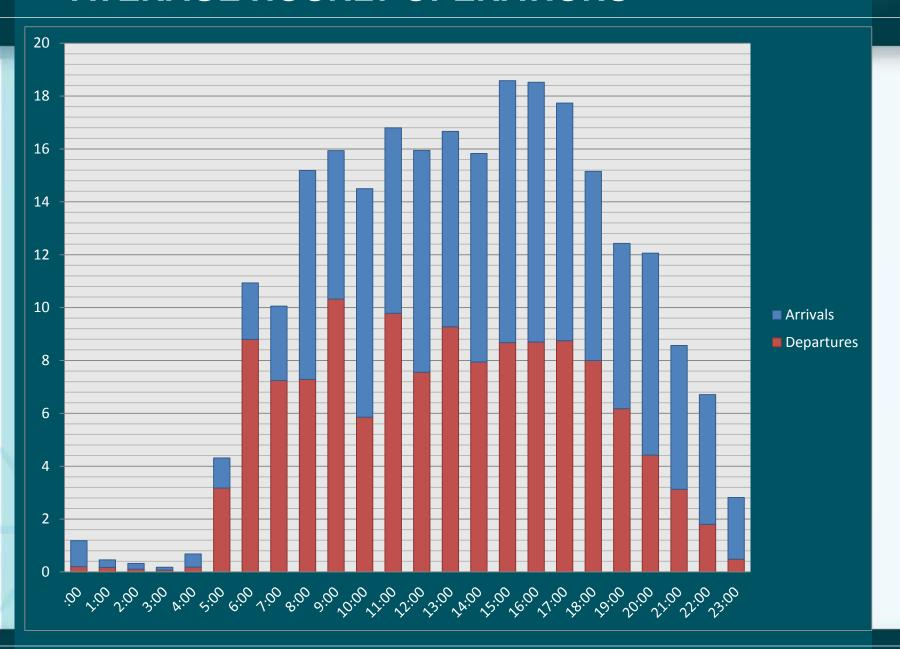
NOISE ABATEMENT COMPLIANCE AUDIT

* * With 100% compliance of Noise Abatement Procedures, there are times aircraft are required depart to the south and arrive from the south. * *

RUNWAY USE FACTORS										
	Wind	Visibility	Ceiling							
South Departure	66.94%	5.20%	0.05%							
South Arrival	68.37%	4.11%	12.58%							

* * Safety, traffic, airline requirements, and weather are all components which are factored into a pilot's decision when landing and taking off. * *

AVERAGE HOURLY OPERATIONS



MSN ATCT TRAFFIC INFORMATION



NOISE ABATEMENT SUBCOMMITTEE

Recent Initiatives


- New "Arrival/Departure" dropdown on the Airport's Noise Report Form
- Communicate with ANG, Army Guard and FAA to reduce and prevent transient military flight training operations
- Provide a proactive forum (front page of the Airport's website) to report airfield construction which may result in a temporary shift of flight paths for aircraft arrivals and departures

CONTACT INFORMATION

24 Hour Aircraft Noise Line: 246-5841

Online Form: http://www.msnairport.com/community/noise.aspx

Madison Automated Weather: 249-0615



Questions?

It's all about the journey.